

Unlocking Resources and Generating Value

TO THRIVE AND GROW TOGETHER

Second Quarter 2024 Results
August 2, 2024





### Forwarding Looking Statements



Certain statements and other information included in this presentation and our other disclosure documents constitute "forward looking statements" or "forward looking information" (collectively, "Forward Looking Statements").

Forward Looking Statements are statements that are not historical facts and are generally, but not always, identified by the use of forward looking terminology such as "plans", "expected", "budget", "scheduled", "estimates", "forecasts", "guidance", "outlook", "intends", "anticipates", "believes", or variations of such words and phrases or that state that certain actions, events or results "may", "could", "would", "might" or "will" be taken, occur or be achieved, or the negative of any of these terms or similar expressions. The Forward Looking Statements in this presentation relate to, among other things: expectations regarding overall production in 2024 and rates of recovery relative to previously provided guidance; the completion of the proposed sale of Tsumeb, including the negotiation and entering into of arrangements necessary to complete the transaction as result of IXM S.A. terminating the tolling agreement with the Company, and the receipt of all necessary approvals in connection therewith and the anticipated timing thereof; expected rates of production at the Company's operating properties; anticipated exploration and development activities at the Company's operating and development properties, the anticipated timing and results thereof, and costs associated therewith; the estimation of Mineral Resources are sufficiently for the company's operating and the exploration of such mineral estimates; forecasted value and internal rate of return of the Coka Rakita project, including economic studies, receipt of applicable permits, and the commencement of construction and production; expected milestones in the development of the Loma Larga gold project, including the timing for completion and possible outcome of the free, prior and informed consultation process, the completion of applicable environmental studies and the anticipated timing thereof; expected cash flows; the price of gold, copper, silver and sulphuric acid; estimated capital costs, all-in sustaining costs, operating costs and other financial metr

Forward Looking Statements are based on certain key assumptions and the opinions and estimates of management and Qualified Person (in the case of technical and scientific information), as of the date such statements are made, and they involve known and unknown risks, uncertainties and other factors which may cause the actual results, performance or achievements of the Company to be materially different from any other future results, performance or achievements expressed or implied by the Forward Looking Statements. In addition to factors already discussed in this presentation, such factors include, among others: fluctuations in metal and sulphuric acid prices, toll rates and foreign exchange rates; risks arising from the current inflationary environment and the impact on operating costs and other financial metrics, including risks of recession; the commencement, continuation or escalation of geopolitical and/or intrastate conflicts and crises, including without limitation, in Ukraine, the Middle East, Ecuador, and other jurisdictions from time to time, and their direct and indirect effects on the operations of DPM; risks arising from counterparties being unable to or unwilling to fulfill their contractual obligations to the Company; the speculative nature of mineral exploration, development and production, including changes in mineral production performance, exploitation and exploration results; the Company's dependence on its operations at the Chelopech mine and Ada Tepe mine; possible inaccurate estimates relating to future production, operating costs and other costs for operations; possible variations in ore grade and recovery rates; inherent uncertainties in respect of conclusions of economic evaluations, economic studies and mine plans; the Company's dependence on continually developing, replacing and expanding its mineral reserves; the ability of the Company to complete the proposed sale of the Tsumeb smelter, including there being no assurance that the parties will successfully negotiate and enter into definitive arrangements necessary to complete the transaction as result of the termination of the tolling agreement previous entered into with IXM S.A., and the ability of the parties to obtain all necessary regulatory approvals, certain of which may be outside of the control of DPM, and the anticipated timing thereof; uncertainties and risks inherent to developing and commissioning new mines into production, which may be subject to unforeseen delays; risks related to the possibility that future exploration results will not be consistent with the Company's expectations, that quantities or grades of reserves will be diminished, and that resources may not be converted to reserves; risks associated with the fact that certain of the Company's initiatives are still in the early stages and may not materialize; changes in project parameters, including schedule and budget, as plans continue to be refined; risks related to the financial results of operations, changes in interest rates, and the Company's ability to finance its operations; the impact of global liquidity and credit availability on the timing of cash flows and the values of assets and liabilities based on projected future cash flows: uncertainties inherent with conducting business in foreign jurisdictions where corruption, civil unrest, political instability and uncertainties with the rule of law may impact the Company's activities; accidents, labour disputes and other risks inherent to the mining industry; failure to achieve certain cost savings or the potential benefits of any upgrades and/or expansion; risks related to the Company's ability to manage environmental and social matters. including risks and obligations related to closure of the Company's mining properties; risks related to climate change, including extreme weather events, resource shortages, emerging policies and increased regulations related to greenhouse gas emission levels, energy efficiency and reporting of risks; land reclamation and mine closure requirements, and costs associated therewith; the Company's controls over financial reporting and obligations as a public company; delays in obtaining governmental approvals or financing or in the completion of development or construction activities; opposition by social and non-governmental organizations to mining projects and smelting operations; uncertainties with respect to realizing the anticipated benefits from the development of the Loma Larga or Čoka Rakita projects; cyber-attacks and other cybersecurity risks; competition in the mining industry; exercising judgment when undertaking impairment assessments; claims or litigation; limitations on insurance coverage; changes in values of the Company's investment portfolio; changes in laws and regulations, including with respect to taxes, and the Company's ability to successfully obtain all necessary permits and other approvals required to conduct its operations; employee relations, including unionized and non-union employees, and the Company's ability to retain key personnel and attract other highly skilled employees; effects of changing tax laws in several jurisdictions; ability to successfully integrate acquisitions or complete divestitures; unanticipated title disputes; volatility in the price of the common shares of the Company; potential dilution to the common shares of the Company; damage to the Company's reputation due to the actual or perceived occurrence of any number of events, including negative publicity with respect to the Company's handling of environmental matters or dealings with community groups, whether true or not; risks related to holding assets in foreign jurisdictions; conflicts of interest between the Company and its directors and officers; the timing and amounts of capital that may be returned to shareholders through dividends and share repurchases, as well as those risk factors discussed or referred to in the Company's annual MD&A and annual information form for the year ended December 31, 2023, the MD&A, and other documents filed from time to time with the securities regulatory authorities in all provinces and territories of Canada and available on SEDAR+ at www.sedarplus.ca.

The reader has been cautioned that the foregoing list is not exhaustive of all factors and assumptions which may have been used. Although the Company has attempted to identify important factors that could cause actual actions, events or results to differ materially from those described in Forward Looking Statements, there may be other factors that cause actions, events or results not to be anticipated, estimated or intended. There can be no assurance that Forward Looking Statements will prove to be accurate, as actual results and future events could differ materially from those anticipated in such statements. The Company's Forward Looking Statements reglect current expectations regarding future events and speak only as of the date hereof. Other than as it may be required by law, the Company undertakes no obligation to update Forward Looking Statements if circumstances or management's estimates or opinions should change. Accordingly, readers are cautioned not to place undue reliance on Forward Looking Statements.

#### TECHNICAL INFORMATION

The technical and scientific information in this presentation, with respect to the Company's material mineral projects, has been prepared in accordance with Canadian regulatory requirements set out in National Instrument 43-101 – Standards of Disclosure for Mineral Projects ("NI 43-101") of the Canadian Securities Administrators and the Canadian Institute of Mining, Metallurgy and Petroleum Definition Standards for Mineral Resources and Mineral Resources, and has been reviewed and approved by Ross Overall, B.Sc. (Applied Geology), Corporate Mineral Resource Manager of DPM, who is a Qualified Person as defined under NI 43-101, and who is not independent of the Company.

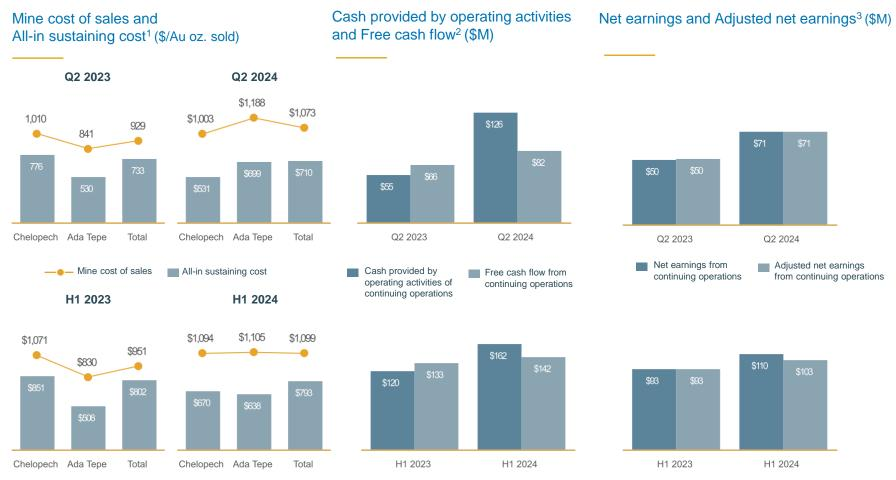
This presentation is accurate as of the date specified on the title page but may be superseded by subsequent disclosures, including news releases and quarterly reports.

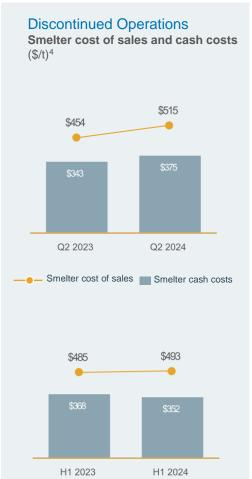


### Use of Non-GAAP Measures



Certain financial measures referred to in this presentation are not measures recognized under IFRS and are referred to as Non-GAAP financial measures or ratios. These measures have no standardized meanings under IFRS and may not be comparable to similar measures presented by other companies. The definitions established and calculations performed by the company are based on management's reasonable judgment and are consistently applied. These measures are intended to provide additional information and should not be considered in isolation or as a substitute for measures prepared in accordance with IFRS. This slide presents the most directly comparable measures under IFRS to those Non-GAAP financial measures used in this presentation. For a detailed reconciliation of Non-GAAP financial measures or ratios, please refer to the "Non-GAAP Financial Measures" section on pages 35 to 43 of the Management's Discussion and Analysis ("MD&A") for the three and six months ended June 30, 2024, available on our website at <a href="https://www.dundeeprecious.com">www.dundeeprecious.com</a> and on SEDAR+ at <a href="https://www.sedarplus.ca">www.sedarplus.ca</a>.





- 1. All-in sustaining cost per ounce of gold sold is a Non-GAAP ratio. Refer to footnote #1 on slide 18.
- 2. Free cash flow is a non-GAAP financial measure. Refer to footnote #2 on slide 18.
- 3. Adjusted net earnings is a non-GAAP financial measure. Refer to footnote #3 on slide 18.
- 4. Cash cost per tonne of complex concentrate smelted is a non-GAAP ratio. Refer to footnote #4 on slide 18.



Second Quarter 2024

# **Highlights**



David Rae
President & CEO

# Q2 2024 Highlights



### High-margin production driving significant free cash flow generation



Record free cash flow<sup>2</sup>

\$82.4M

Record adjusted net earnings3

\$70.9M | \$0.39/sh

Robust margins

\$710/oz. Au sold all-in sustaining cost1

**On-track** to meet guidance

Continuing 10-year track record

**Advancing** growth pipeline

**Čoka Rakita PFS** on track for Q1 2025 Continued capital discipline

23% of free cash flow<sup>2</sup> returned to shareholders

<sup>1.</sup> Refer to footnote #1 on slide 18.

<sup>2.</sup> Reflects free cash flow from continuing operations. Refer to footnote #2 on slide 18

<sup>3.</sup> Reflects adjusted net earnings from continuing operations. Refer to footnote #3 on slide 18



## **Chelopech Operating Highlights**



### High-quality, low-cost flagship operation

- On-track to meet guidance
- Higher copper grades expected in H2 2024

	Q2 2024	YTD 2024	2024 Guidance <sup>5</sup>
Ore processed (Kt)	559	1,080	2,090 - 2,200
Head grades			
Gold	2.91 g/t	2.85 g/t	
Copper	0.75%	0.72%	
Recoveries			
Gold (combined)	84%	82%	
Copper	85%	85%	
Metals contained in concentrate produced			
Gold (Koz.)	43.7	81.2	155 - 175
Copper (Mlbs.)	7.9	14.6	29 - 34
Payable metals in concentrate sold			
Gold (Koz.)	37.8	67.4	130 - 145
Copper (Mlbs.)	6.5	11.9	23 - 27
All-in sustaining cost (\$/oz. Au sold) <sup>1</sup>	531	670	650 - 790



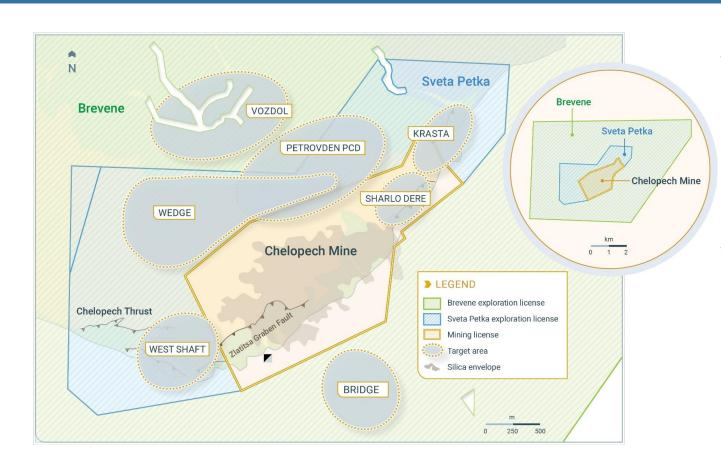
<sup>1.</sup> Refer to footnote #1 on slide 18.

<sup>5.</sup> Refer to footnote #5 on slide 18.

# Chelopech: Near Mine Exploration to Add Resources



#### Track record of adding incremental mineral reserves to offset depletion



#### Highlights

- Current Mineral Reserve mine life extends to 2032
- Strong Mineral Resource base
- Compelling exploration prospects

#### Sharlo Dere

- Located within mine concession and proximal to Chelopech underground development
- Following up on positive 2023 drilling results
- Re-assessing Sharlo Dere's mineral resource potential following current phase of drilling


# Ada Tepe Operating Highlights



### Continued track record of strong cost performance

- On-track to meet guidance
- H1 2024 all-in sustaining cost of \$638/oz. Au sold below low-end of annual guidance range

	Q2 2024	YTD 2024	2024 Guidance <sup>5</sup>
Ore processed (Kt)	197	377	710 - 800
Gold grade	4.58 g/t	4.84 g/t	_
Gold recovery	82%	84%	_
Gold contained in concentrate produced (Koz.)	23.9	49.1	90 - 110
Payable gold in concentrate sold (Koz.)	23.0	48.6	80 - 100
All-in sustaining cost (\$/oz. Au sold)¹	699	638	710 - 830



<sup>1.</sup> Refer to footnote #1 on slide 18.

<sup>5.</sup> Refer to footnote #5 on slide 18.

# Advancing the Čoka Rakita Project



### High-margin growth project with first gold production targeted for 2028

- Pre-feasibility study on track for completion in Q1 2025
- Stakeholder engagement and permitting activities ongoing
- 2024 exploration program well-underway:
  - 30,000 m of infill, hydrological and geotechnical drilling; nearing completion
  - 55,000 m of additional exploration drilling at existing skarn targets across four licences

#### PEA Highlights<sup>6</sup>

164koz.

annual gold production (first 5 full years)

**\$715/oz.** Au sold all-in sustaining cost

# **\$588M NPV**<sub>5%</sub> at \$1,700/oz. Au

**33% IRR** at \$1,700/oz. Au

#### Illustrative timeline

2023	2024	2025	2026	2027	2028
<ul> <li>Discovery</li> </ul>	• PEA (Q2)	• PFS	<ul> <li>EIA approval</li> </ul>	<ul> <li>Construction</li> </ul>	<ul> <li>Commissioning</li> </ul>
• 85,000 m of drill	ing • PFS	• FS	<ul> <li>Construction</li> </ul>		<ul> <li>Ramp-up</li> </ul>
<ul> <li>Maiden resource estimate</li> </ul>	е	<ul> <li>Exploitation licence</li> </ul>			<ul> <li>Production</li> </ul>
		<ul> <li>EIA submission</li> </ul>			

## Loma Larga Project Update




### Disciplined approach to project development; advancing permitting & stakeholder engagement activities

#### Permitting activities

- Working with Ministry of Energy and Mines to initiate the free, prior and informed consultation process
- Baseline ecosystem and water studies in progress; expected to be complete in Q3 2024

#### Project milestones achieved to date

- ✓ Informational phase of environmental consultation process completed
- ✓ Approval for the 69kv power line
- Constitutional court decision providing clarity on permitting process
- ✓ Technical approval of the EIA
- Certificate of technical viability for filtered tailings storage facility
- ✓ Investment protection agreement



## Tsumeb Smelter Sale Update



### Sale of the smelter simplifies portfolio going forward

- All Chinese regulatory approvals received; Namibian Competition Act only approval outstanding
- On track to close sale in Q3 2024

#### **IXM Tolling Agreement**

- As a result of IXM's decision to end current tolling agreement, DPM in discussions with Sinomine to amend purchase agreement
  - Includes expected reduction of cash consideration from \$49M to \$20M
- To facilitate transaction, DPM acting as tolling agent for a period ending four months following close of the transaction
- Leverages DPM knowledge of smelter counterparties
- Temporary working capital use for DPM to be released over time





Second Quarter 2024 Performance

## **Financial Results**



Navin Dyal Executive Vice-President & CFO



## Q2 2024 Financial Highlights



### Record financial results a result of higher metal prices and strong all-in sustaining cost performance

#### Financial Highlights

All operational and financial information is related to continuing operations

\$ millions except where noted, and	Q2 2024	Q2 2023	% change	H1 2024	H1 2023	% change
Revenue	156.8	132.5	18%	280.6	258.9	8%
Net earnings	70.9	49.7	43%	110.3	93.2	18%
Per share (\$/sh)	0.39	0.26	50%	0.61	0.49	24%
Adjusted net earnings <sup>3</sup>	70.9	50.1	42%	103.4	93.2	11%
Per share (\$/sh)	0.39	0.27	44%	0.57	0.49	16%
Cash provided from operating activities	125.8	54.6	131%	161.6	120.3	34%
Free cash flow <sup>2</sup>	82.4	66.4	24%	142.5	132.5	8%

Record free cash flow<sup>2</sup> from continuing operations

\$82N

Record adjusted net earnings<sup>3</sup> from continuing operations

\$71M

Strong financial position

\$707N

cash balance<sup>7</sup>

<sup>2.</sup> Refer to footnote #2 on slide 18.

<sup>3.</sup> Refer to footnote #3 on slide 18.

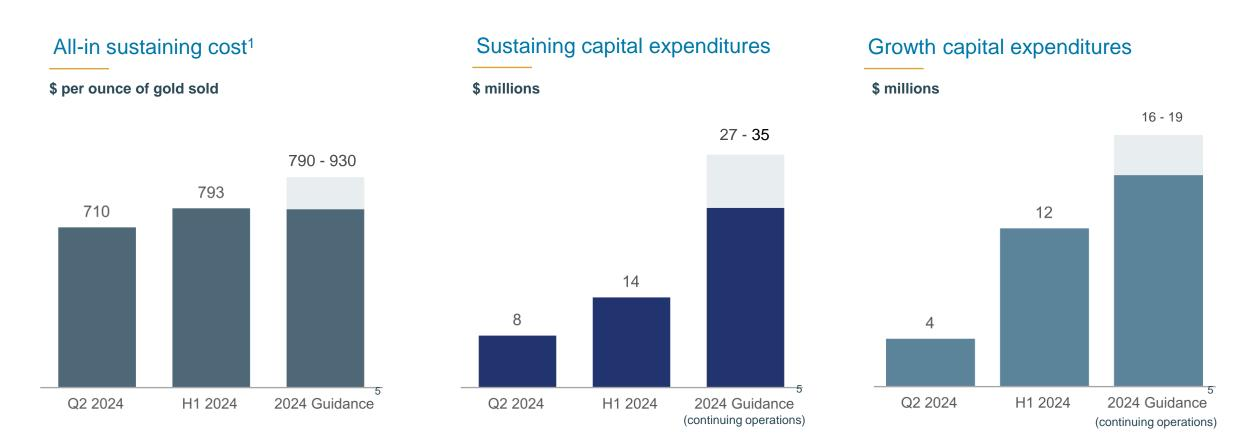
<sup>7.</sup> Refer to footnote #7 on slide 18.



### Key Cost Metrics and Capital Expenditures



### On track to achieve guidance metrics for all-in sustaining cost and capital expenditures



<sup>1.</sup> Refer to footnote #1 on slide 18.

<sup>5.</sup> Refer to footnote #5 on slide 18.



### On-Track to Achieve 2024 Guidance



### 10-year track record of meeting or outperforming gold production & all-in sustaining cost guidance

#### 2024 Guidance<sup>5</sup>

US millions, unless otherwise indicated		Chelopech	Ada Tepe	Corporate and Other	Consolidated (continuing operations)
Ore processed	Kt	2,090 - 2,200	710 - 800	_	2,800 - 3,000
Cash cost per tonne of ore processed	\$/t	53 - 58	68 - 75	_	_
Metals contained in concentrate produced					
Gold	Koz	155 - 175	90 - 110	_	245 - 285
Copper	Mlbs	29 - 34	_	_	29 - 34
Payable metals in concentrate sold					
Gold	Koz	130 - 145	80 - 100	_	210 - 245
Copper	Mlbs	23 - 27	_	_	23 - 27
All-in sustaining cost per ounce of gold <sup>1</sup>	\$/oz	650 - 790	710 - 830	_	790 - 930
Corporate general and administrative expenses		_	_	24 - 27	24 - 27
Exploration expenses			_	_	33 - 39
Evaluation expenses		_	_	_	30 - 35
Capital Expenditures					
Sustaining capital expenditures		14 - 18	11 - 14	2 - 3	27 - 35
Growth and other capital expenditures		2 - 3	0 - 1	14 - 15	16 - 19

<sup>1.</sup> Refer to footnote #1 on slide 18.

<sup>5.</sup> Refer to footnote #5 on slide 18.

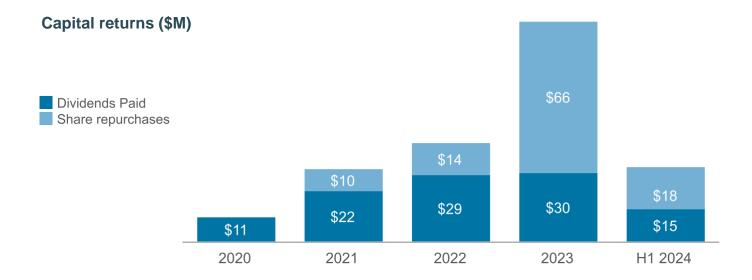
## Track Record of Disciplined Capital Allocation



#### Balancing financial strength, reinvestment and return of capital to shareholders

#### Returning Capital to Shareholders

- NCIB renewed March 2024
- 23% of free cash flow<sup>2</sup> returned to shareholders in H1 2024
- \$0.04/sh quarterly dividend with attractive 2.0% yield<sup>8</sup>



Demonstrated track record

of disciplined capital allocation

Investing in organic **growth** & exploration projects

Returning capital to shareholders

\$215M

since 2020

<sup>2.</sup> Refer to footnote #2 on slide 18.

Refer to slide #8 on slide 18.



## Continuing to Deliver Value



#### DPM's strong fundamentals represent an attractive value opportunity



# High-margin production base

- 240,000 Au oz. average annual production 5
- Among the lowest cost gold producers



# Robust free cash flow generation

- Generated \$142M of free cash flow<sup>2</sup> in H1 2024
- Significant cash position of \$707M<sup>7</sup>
   & no debt



# Advancing organic growth pipeline

- Advancing high-margin

  Čoka Rakita project
- Progressing stakeholder relations & permitting for Loma Larga project



# Continued capital discipline

Returned \$33M (23% of free cash flow)<sup>2</sup> in H1 2024



### Footnotes



- Cost of sales per ounce of gold sold represents cost of sales for Chelopech and Ada Tepe, divided by payable gold in concentrate sold. This measure is before by-product credits. All-in sustaining cost per ounce of gold is a non-GAAP ratio which represents cost of sales less depreciation, amortization and other non-cash items plus treatment charges, penalties, transportation and other selling costs, cash outlays for sustaining capital expenditures and leases, rehabilitation-related accretion and amortization expenses and an allocated portion of the Company's general and administrative expenses less by-product revenues in respect of copper and silver including realized gains on copper derivative contracts divided by the payable gold in concentrates sold. Non-GAAP measures have no standardized meaning under IFRS. For all non-GAAP measures discussed in this presentation, refer to the "Non-GAAP Financial Measures" section of the Company's MD&A for the three and six months ended June 30, 2024 on pages 35 to 43 available on our website at www.dundeeprecious.com and on SEDAR+ at www.sedarplus.ca for additional information, including why they are useful to investors, the additional purposes for which management uses these measures and, in the case of historical measures, a reconciliation with the nearest GAAP measures.
- 2 Cash provided from operating activities, before changes in working capital, is a non-GAAP financial measure defined as cash provided from operating activities excluding changes in working capital, which includes changes in share-based compensation liabilities, as set out in the Company's consolidated statements of cash flows. This measure is used by the Company and investors to measure the cash flow generated by the Company's operating segments prior to any changes in working capital, which at times can distort performance. Free cash flow is a non-GAAP measure and is defined as cash provided from operating activities, before changes in working capital, less cash outlays for sustaining capital, and any mandatory principal repayments and interest payments related to debt and leases.
- Adjusted net earnings is a non-GAAP measure and is defined as net earnings attributable to common shareholders, adjusted to exclude specific items that are significant, but not reflective of the underlying operations of the Company, including: impairment charges or reversals thereof; unrealized and realized gains or losses related to investments carried at fair value; significant tax adjustments not related to current period earnings; restructuring costs; and non-recurring or unusual income or expenses that are either not related to the Company's operating segments or unlikely to occur on a regular basis.
- 4 Smelter cost of sales per tonne of complex concentrate smelted represents cost of sales for Tsumeb, divided by tonnes of complex concentrate smelted. This measure is before by-product credits. Cash cost per tonne of complex concentrate smelted is a non-GAAP ratio and represents cost of sales less depreciation and amortization and net of revenue related to the sale of sulphuric acid, divided by the volumes of complex concentrate smelted.
- 5 Forecast/guidance information is subject to a number of key assumptions, risks and uncertainties. Details of the Company's 2024 guidance and three-year outlook can be found in the MD&A for the three and six months ended June 30, 2024, available on the Company's website at www.dundeeprecious.com and on SEDAR+ at www.sedarplus.ca. See "Forward Looking Statements" on slide 2.
- 6 Refer to the news release dated December 11, 2023 and the Čoka Rakita technical report "Maiden Mineral Resource Estimate Čoka Rakita Gold Project, Serbia", with an effective date of November 16, 2023, both of which are available on the Company's website at www.dundeeprecious.com and on SEDAR+ at www.sedarplus.ca.
- 7 Cash from continuing and discontinued operations as at June 30, 2024.
- 8 Dividend yield calculated based on the closing price of DPM shares in U.S. dollars on August 1, 2024.



Corporate Head Office

150 King Street West, Suite 902

Toronto, Ontario M5H 1J9

T: 416 365-5191

Investor Relations

jcameron@dundeeprecious.com

T: 416 219-6177

www.dundeeprecious.com

Follow us on Twitter
@ DundeePrecious

Visit our LinkedIn page linkedin.com/company/dundee-precious-metals-inc/

